RENAULT CLIO









Seductive style

Sensual lines, dynamic profile, sculpted sides and assertive presence. From the first look, Clio attracts you with its dynamic and desirable style. With its tidy finishes, it combines modernity and robustness: C-shaped signature, full LED lighting, finely integrated chrome finishes, brilliantly showcased in the optional signature Valencia Orange metallic colour.













A perfect smart cockpit

On the interior, every detail counts. Clio has undergone a revolution, offering quality materials and finishes. With its new high-tech, driverorientated cockpit and sporty seats, enjoy a driving experience which will awaken your senses. Settle into the future at the wheel of Clio and stay ahead with a large multimedia 9.3" touchscreen* and 10" TFT Colour Driver Instrument Display*.



Driving pleasure and comfort on board

The Clio offers a choice of engines. With petrol and E-Tech powertrains available across all trim levels, Clio achieves top-level performances whilst ensuring impressive fuel consumption.

Thanks to its dynamic chassis, and its direct and precise steering, no more boring roads! The driver will not be the only one smiling on board: the suspension and soundproofing have been improved for everyone's comfort.





Renault Clio R.S. Line: stand out through sportiness!

Clio R.S. Line stands out with its sportiness, which it gets from its Renault Sport DNA. The exterior design sets the tone: sporty front bumper with F1 blade emblematic of R.S. Models, bee hive lower grille, glossy black insert on grille, 17 inch R.S. Line diamond cut alloy wheels, rear underskirt with spoiler and oval chrome exhaust finisher. This unique personality is summed up by the R.S. Line badge on the front wings and boot door.

The cockpit confirms this sporty character with a carbon look enhanced by red contrast stitching: sport seats with strengthened side supports, steering wheel with double diamond, aluminium pedal unit, dashboard and seat belts with a striking red line. The black ceiling and the driver-focused high-tech cockpit complete this resolutely sporty and technological atmosphere. Passion stimulated by every detail.



E-Tech Engineered stands out with its stylish design

Clio E-Tech Engineered has a striking impact on the road with its premium look exclusive to the E-Tech powertrain. E-Tech Engineered offers a unique look, with stylish gold interior trim and gold exterior features, including a gold F1 blade and new 17" E-Tech Engineered diamond alloy wheels. This new trim also features shiny black inserts including a black Renault logo. Comfort and convenience is still crucial for Clio, maintaining the top of the range features such as the large multimedia 9.3" touchscreen and the 10" TFT Colour Driver Instrument Display. Take a drive to see for yourself!





Stay connected... in total freedom!

At the heart of the cockpit, the EASY LINK system offers the largest screen in its category*. Perfectly integrated with the Renault EASY CONNECT universe, it all starts before you have even stepped inside. Thanks to the MY Renault smartphone application, you can plan your trips in advance and send your destination to the car.

Once on board, the EASY LINK system with wifi smartphone replication**, compatible with Android Auto^{™†} or Apple[™] CarPlay^{™†}, gives you access to all your multimedia content in the blink of an eye.

The onboard navigation delivers a huge amount of information in real time: traffic density, to incidents or service stations.

As simple and effective as Google Maps, all you need is two or three key words to search for your destination on the Google address search. Thanks to the Auto-Update function, you can be sure that your system and TomTom mapping are automatically updated.

*9.3" screen standard on R.S. Line & E-Tech Engineered, 7" screen standard on Evolution & Techno.

 **Please check availability with your local dealer.
 [†] Android Auto™ is a trademark of Google Inc. Apple CarPlay is a trademark of Apple Inc.




Clio E-Tech full hybrid

With its full hybrid engine, Clio E-Tech full hybrid offers you unprecedented driving pleasure. It combines acceleration, responsiveness and fuel economy whilst retaining the versatility and comfort of Clio. In urban areas you can experience all-electric driving, synonymous with silence and fuel savings. On the road, thanks to its 145 hp, Clio E-Tech full hybrid brings confident acceleration and the pleasure of its instant responsiveness. E-Tech full hybrid is available across the range.

On board, find all the advantages of Clio, the benchmark in its category: large connected screens, maximum safety and ultra-modern driving aids.

You can enjoy the benefits of E-Tech full hybrid technology: comfort of the E-Tech automatic transmission, EV button for 100% electric driving and customisation of the MULTI-SENSE driving modes.





Renault EASY DRIVE

The innovative technologies on board Clio are with you every second for a simplified drive.

1. Cruise control with speed limiter

Set your speed or your maximum speed. Steering wheel controls allow you to set parameters in a few instants.

2. Renault LED pure vision


Clio is equipped with powerful full LED Pure Vision headlights across the range. As well as automatic main beam headlight activation for better visibility.


3. Traffic sign recognition⁺

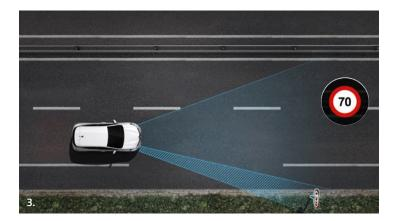
Clio informs you via the dashboard of speed limits using a camera which recognises road signs.


4. Electronic stability control


The system allows you to maintain control of the vehicle in critical driving situations: obstacles or loss of grip on a bend














On-board intelligence

Clio has the most modern technologies, providing you with optimal safety.

5. Lane keep assist

Active between 40 m/h and 80 m/h, this system corrects the steering wheel to bring the vehicle back into lane if you ever cross a continuous or broken line without activating your indicator.

6. Lane departure warning

The system informs the driver of unintended crossings of a solid or broken line, using a camera located on the windscreen, behind the rear-view mirror.


7. Hill start assist

Combined with electronic stability control, hill start assist maintains brake pressure automatically for 2 seconds to give you time to lift your foot from the brake pedal and press the accelerator. The system activates when the slope exceeds 3%.

8. Parking sensors (rear and/or front*)

Radar sensors facilitate your manoeuvres by warning you with sound and visual signals of the proximity of obstacles in front of and behind.





+ Available from techno and above. It is your responsibility to stay alert, drive safely and be in control of the vehicle at all times. Driver assist features have speed and other limitations and should not be relied on. For more information, please refer to the owner's manual or contact your local dealer. *Front parking sensors as standard from techno and above. Rear parking sensors are standard across the range.



Colours















Glacier White Diamond Black Valencia Orange Flame Red Iron Blue Shadow Grey Mercury (GNE) £600 (KQG) £600 (369) (EQB) (NNP) (RQH) (D69) FOC £700 £700 £700 £600 0 0 0 0 Evolution ٠ 0 0 Techno 0 0 0 0 0 0 ٠ R.S. Line 0 0 0 0 0 0 ٠ E-Tech Engineered ٠ 0 --0 0 0

● = Standard; ○ = Optional; - = Not available.

Every effort has been made to ensure that the information, descriptions, and images were correct at the time of publication however images may not always reflect the exact version selected. It should be noted that limitations on screen do not permit the subtle paintwork shades on this page to be shown with absolute accuracy.

EVOLUTION



Black cloth upholstery with headrest and sides

Exterior

- 16" Philia diamond cut alloy
- Back wing mirrors
- Body coloured door handles and door mirrors
- LED daytime running lights

Interior

- Chrome trim on steering wheel, gear lever and side vents
- Black cloth upholstery with headrest and sides

Safety

- 6 airbags, including side curtain airbags
- Hill start assist (HSA)
- Lane keep assist and lane departure warning
- Cruise control and speed limiter
- Tyre pressure warning light
- ISOFIX child seat fixing points on rear outermost seats
- Auto lighting and rain sensing wipers


Comfort and Convenience

- Climate control air conditioningRenault EASY CONNECT: multimedia
- and servicesRear parking sensors
- Hands free key card
- 7" EASY LINK touchscreen with navigation: 4x20W amplifier +FM DAB double turner, sound auditorium, 2xUSB, 1x Jack / Bluetooth, wireless smartphone integration plus: Apple CarPlay / Android Auto
- One touch front and rear electric windows
- 4.2" TFT colour driver information display
- 2 x luggage nets in the boot

Full E-Tech standard equipment

- EV mode selector
- 7" TFT colour driver information display

TECHNO



Additional equipment to Evolution

Exterior

- 17" Viva Stella diamond cut alloy with grey inserts
- Chrome exhaust pipe
- LED roof lights and black headlining
- Chrome front grill
- Front LED fog lamps
- Tinted rear windows
- Shark fin antenna

- Interior • Light vision grey interior detailing to
- dashboard and door panels • Black and Anthracite striped seat upholstery

- Rear electric windows
- Front and rear parking sensors with rear view camera
- Automatic wipers
- Passenger seat height adjustment
- Front centre armrest
- MULTI-SENSE including ambient lighting and selectable drive modes
- 7" TFT colour driver information display (available on both petrol and hybrid versions)

R.S. LINE



R.S. Line black and red striped fabric upholstery

Additional equipment to Techno

Exterior

- 17" R.S. Line diamond cut alloy with grey inserts
- Specific front bumper with F1 blade painted gun metal grey and bee hive lower grille
- Chrome badges on front wings and boot lid, with R.S. Line signature
- Gun metal grey lower door protectors
- Gun metal grey rear spoiler
- Oval chrome exhaust finisher**

Interior

- Leather steering wheel, with perforated leather, R.S. signature, grey and red contrast stitching
- Leather gear lever and hand brake with grey and red contrast stitching
- Sporty aluminium pedal set
- Black seat belts with red border
- Dark interior roof lining
- Horizontal dashboard display, lined with soft material with carbon motif
- Front and rear door inserts in soft carbon materials
- Black front and rear door armrests with grey and red contrast stitching
- R.S. Line red on the air vent
- R.S. Line upholstery, black / red striped fabric, red contrast stitching

- 9.3" EASY LINK touchscreen with Navigation: 4x20W amplifier +FM DAB double turner, sound auditorium, 2xUSB, 1x Jack / Bluetooth[®], wireless smartphone integration plus: Apple CarPlay[™] / Android Auto[™]
- 10" TFT colour driver information display

LUTECIA FULL HYBRID LIMITED EDITION



Additional equipment to Techno full hybrid

Exterior

- Diamond black metallic paint
- 17" Viva Stella diamond cut alloys with brass detailing
- Exterior brass pack: brass trim on front air deflectors, with lower door protection and rear bumper skirt, brass star grill
- Exclusive upholstery in anthracite grey fabric made from organically sourced Tencel[™]
- Brass colour accent on air vent line
- Shark fin antenna

Tinted rear windows

Interior

- Heated, leather steering wheel
- Heated seats
- Electronic parking brake with auto-hold
- Front and rear electric windows
- Automatic climate control
- Driver's seat height adjustment



17" Viva Stella diamond cut alloy with brass cut out designer wheels



Exclusive Lutecia upholstery in anthracite grey fabric made from organically sourced TencelTM

- 9.3" EASY LINK touchscreen with Navigation and smartphone integration
- MULTISENSE including ambient lighting and selectable drive modes
- Front and rear parking sensors; rear view camera
- Auto-dimming rear-view mirror
- ABS with emergency brake assist
- Lane departure warning, lane keep assist, Traffic sign recognition
- Blind spot warning
- 7" TFT colour driver information display



E-TECH ENGINEERED





17" E-Tech Engineered diamond cut alloy with gold inserts



E-Tech Engineered black fabric upholstery with gold elements/stitching

Additional equipment to Techno full hybrid

Exterior

- 17" E-Tech Engineered alloy wheels
- Black 'Renault' logo front & rear
- E-Tech Engineered electric gold styling on front bumper and side trims, with shiny black inserts
- E-Tech Engineered exterior: E-Tech badging, gold sports front bumper, sports lower grill, side and rear E-Tech Engineered markings and gold detailing, gun metal grey sport rear bumper and rear spoiler with E-Tech Engineered electric gold styling
- Full C-shape LED front and rear signature lighting


Interior

- E-Tech Engineered upholstery with gold stitching
- Gold stitching on the door panel
- Gold detailing on the dash and steering wheel

- 9.3" EASY LINK touchscreen with navigation: 4x20W amplifier +FM DAB double turner, sound auditorium, 2xUSB, 1x Jack / Bluetooth, smartphone integration plus: Apple Carplay / Android Auto
- 10" TFT colour driver information display



Upholstery



Wheel Trims*



16" Philia diamond cut alloy with black inserts



17" Viva Stella diamond cut alloy with black inserts



17" R.S. Line diamond cut alloy with black inserts



17" E-Tech Engineered 16" Philia diamond cut alloy 17" Viva Stella diamond cut 17" R.S. Line diamond cut diamond cut alloy with with black inserts alloy with black inserts alloy with black inserts gold inserts Evolution ٠ ---Techno -٠ --R.S. Line --٠ -E-Tech Engineered ---٠

●= Standard -= Not available

17" E-Tech Engineered diamond cut alloy with gold inserts

Accessories

Experience your Clio to the max with our range of accessories.

1. Shark antenna*. Add a sporty touch with the shark antenna, perfectly integrated in to the shape of your Clio. Compatible with digital audio broadcasts (DAB).

2. Easy flex all-in-one boot liner. Essential for protecting the boot of your Clio and transporting larger objects. Folds and unfolds easily, adapting to the rear seat position. When fully extended, it covers the whole load space. Multi-purpose and practical for both everyday use and also leisure activities.

3. Kenwood dashcam. For your safety, the on-board camera automatically starts recording as soon as the vehicle ignition is switched on.

4. Illuminated door sills.** An elegant and modern touch every time you open the doors of your Clio. Finished with the Clio logo, these stainless steel and aluminium finished door sills also protect your vehicle's doors from damage.

*These accessories require registration of the vehicle before fitment.

**Also available in a non-illuminated version.

Some accessories require the vehicle to be registered before fitment. Your selected dealer will be able to offer further advice on this and provide you with a quote for fitment for vehicles already in dealer stock. Accessories are fitted post production and may have an impact on WLTP fuel (actual) consumption and CO_2 figures.

For more information and additional accessories, consult the Clio accessories brochure. For prices, please refer to Renault Car Price Guide









Equipment and options

	evolution	techno	r.s. line	lutecia full hybrid	E-Tech Engineered
exterior styling					
16" philia diamond cut alloy	•	-	-	-	
17" viva stella diamond cut alloy with grey/black inserts ^o	-	•	-	-	-
17" r.s. diamond cut alloy	-	-	•	-	-
17" viva stella diamond cut alloy with brass cut designer wheels	-	-	-	•	
17" E-Tech Engineered diamond cut alloy with gold inserts	-	-	-	-	•
body coloured door handles with hidden rear door handles	•	•	•	•	•
black wing mirrors (not autofolding)	•	•	•	•	•
tinted rear windows	•	-	-	-	-
extra-tinted rear windows and tailgate	-	•	•	•	•
chrome look styling (insert on lower side doors with clio embossing & upper grill injected with chrome embellishments)	-	•	-	-	-
shark fin antenna	-	•	•	•	•
r.s. line exterior: r.s. line badging, sports front bumper, sports lower grill, gun metal look insert on lower side doors, gun metal grey sport rear bumper with chrome oval exhaust pipe	-	-	•	-	-
brass, lutecia exterior: brass front grill, brass trim on front air deflectors, black renault logo, with lower door protection and rear bumper skirt	-	-	-	•	-
E-Tech Engineered exterior: E-Tech badging, gold sports front bumper, sports lower grill, side and rear E-Tech Engineered markings and gold detailing, gun metal grey sport rear bumper	-	-	-	-	•
exhaust pipe	•	•	•	•	•
interior styling					
synthetic leather steering wheel	•	•	•	•	•
black cloth upholstery with headrest and sides	•	-	-	-	
black 3d fabric and velvet upholstery		•		-	
r.s. line black / red striped fabric upholstery			•	-	
exclusive lutecia upholstery in anthracite grey fabric made from organically sourced tencel™				•	
E-Tech Engineered black fabric upholstery with gold elements/stitching	-	-			•
grey dashboard		•		-	-
beige material interior roof lining and a pillar	•			-	
light vision grey interior roof lining and a pillar		•			
upper dashboard cover soft covered (positive thermoforming tepe02)	•	•	•	•	•
r.s. line interior: including airvent stripe and gear shifter with red stiching, r.s. branded steering wheel, front décor strip in red,	-	-	•	-	
dark roof lining and aluminimum pedal set lutecia interior: including brass front decor strip on dashboard, exclusive anthracite grey upholstery made from organically		-	-	•	
sourced Tecel E-Tech Engineered interior: including airvent gold stripe, renault diamond gold surround and gearshifter with gold stitching, Tach bread de straige wheel destrong finites and along initiate and along international straight	-	-		-	•
E-Tech branded steering wheel, dark roof lining and aluminium pedal set driving assistance					
	•	-	-		•
aebs with eba (emergency brake assist)	•	•	•	•	•
anti-lock braking system (abs)					
lane keep assist (lka) with lane departure warning (ldw)	•	•	•	•	•
emergency call system	•		•	•	•
tsr (traffic sign recognition)		•	•	•	•
cruise control and speed limiter	•	•	•	•	•
eco mode driving function	•	•	•	•	•
over speed prevention	•	•	•	•	•
distance warning alert	•	•	•	•	•
gear change indicator	•	•	•	•	•
hsa (hill start assist)	•	•	•	•	•
trip computer	•	•	•	•	•
variable assistance electric power steering	•	•	•	•	•
lighting and visibility					
standard led lamps, with daytime running lights	•	-	-	-	-
full LED front and rear headlamps intergrating daytime running lights at the front and at the rear	-	•	•	•	•
auto high low beam (ahl)	•	•	•	•	•
auto lighting and rain sensing wipers	•	•	•	•	•
front LED roof lights x2	•	-	-	-	-
front LED roof lights x2 + LED rear roof lights x2	-	•	•	•	•
LED front fog lights	-	•	•	•	•
rear fog light	•	•	•	•	•
reverse light (x1 led)	•	•	•	•	•
heated rear windscreen with wiper	•	•	•	•	•

	evolution	techno	r.s. line	lutecia full hybrid	E-Tech Engineered
comfort and convenience					
hands free keycard with push button, start / stop function (inc 2x black keys)	•	•	•	٠	•
automatic climate control (chrome button)	•	•	•	•	•
standard driver and passenger seats	•	-	-	-	-
driver and passenger mechanical seat with mechanical height adjustment	-	•	•	•	•
heated seats	-	-	-	•	-
manual parking brake	•	-	-	-	-
electronic parking brake with auto hold	-	•	•	•	•
front electric windows	•	•	•	•	•
rear electric windows rear headrests (3)	-	•	•	•	•
height and reach adjustable steering wheel	•	•	•	•	•
rear seats - 60:40 split and fixed base	•	•	•	•	•
6.2l front glovebox	•		•	•	•
centre consol with storage and armrests	•	•	•	•	•
sun visor without light	•	•	•	•	•
communication and on-board technology					
7" easy link touchscreen with navigation: 4x20w amplifier + fm dab double turner, sound auditorium, 2xusb, 1x jack / bluetooth and wifi smartphone integration compatible with apple carplay / android auto	•	•	-	-	-
9.3" easy link touchscreen with navigation: 4x20w amplifier +fm dab double turner, sound auditorium, 2xusb, 1x jack / bluetooth, and wifi smartphone integration compatible with apple carplay / android auto	-	-	•	•	•
4.2" TFT colour instrument display (without chrome)	•	-	-	-	
7" TFT colour instrument display	•	•/•	-	•	
10" TFT driver display	-	-	•		•
multi-sense including ambient lighting and selectable drive modes	-	•	•	•	•
rear parking sensors	•	-	-		
rear park assist with front parking sensors	-	•	•	•	•
rear view camera	-	•	•	•	•
rear view mirror - normal	•	-		-	
auto dimming rear view mirror (frameless on r.s. line & E-Tech Engineered)		•	•	•	•
12v socket (cockpit)	•	•	•	•	•
safety and security	•	-			-
spare wheelt	0	0	0	0	0
driver and passenger front, side, head and curtain airbags	•	•	•	•	•
passenger airbag deactivation	•	•	•	•	•
remote central locking	•	•	•	•	•
front driver window with one touch facility	•	•	•	•	•
rear door and window child locking function (front driver door control panel)	•	•	•	•	•
front and rear seatbelt warning sound	•	•	•	•	•
driver height adjustable seat belt	•	•	•	•	•
isofix child seat fixing points on rear outermost seats	•	•	•	•	•
locking fuel cap	•	•	•	•	•
black hooks on boot floor x4	•	•	•	•	•
tyre inflation kit	•	•	•	•	•
tyre pressure warning light	•	•	•	•	•
3/- F	=	-			-

•= Standard; o= Optional; -= Not available; •= HEV version. †Comes in full size on all petrol cars and space saver size on all hybrid cars. 0 The 17" Viva Stella Diamond cut Alloy with Black insets are free of charge on Techno only. * Not available on E-Tech versions

Key information^

For prices, please refer to the Renault Car Price Guide available at your local dealer and on www.renault.co.uk

VERSIONS	WLTP CO ₂ (g/km)*	Combined fuel consumption (mpg)*	Power (ps^)	Benefit in kind ⁺	Insurance group
Evolution TCe 90 MY22	119	53.20	90	28%	14E
Evolution E-Tech full hybrid 145 MY22	96	65.69	145	24%	18A
Techno TCe 90 MY22	119	53.20	90	28%	14E
Techno E-Tech full hybrid 145 MY22	96	65.54	145	24%	18A
R.S. Line TCe 90 MY22	120	53.20	90	29%	10E
R.S. Line E-Tech full hybrid 145 MY22	97	65.54	145	24%	12A
Lutecia SE E-Tech full hybrid 140	100	64	140	25%	14A
E-Tech Engineered full hybrid 145 MY22	97	66	145	24%	12A

^Metric horsepower (pferdestarke). *WLTP figures shown are for comparability purposes. Actual real world driving results may vary depending on factors such as weather conditions, driving styles, vehicle load or any accessories fitted after registration. †Renault UK Limited does not offer tax advice and recommends that all Company Car Drivers consult their own accountant with regards to their particular tax position. Benefit in kind figures from 1st April 2021. Model availability correct at time of publishing. For further information regarding vehicle availability please consult with dealer.

OPTIONS	Evolution	Techno	R.S. Line	E-Tech Engineered
Non metallic paint: glacier white	•	•	•	•
– Metallic paint: diamond black, mercury, titanium grey	0	0	0	0
	0	0	0	0
Spare wheel [†]	0	0	0	0

•= Standard; o= Optional; -= Not available. *Not available on E-Tech Engineered †Comes in full size on all petrol cars and space saver size on all hybrid cars

EASYLIFE SERVICE PLAN

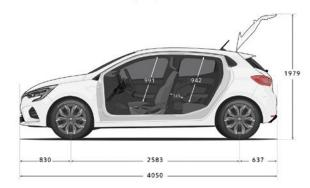
EasyLife Service Plan		
3 Years / 30,000 miles		
4 Years / 40,000 miles		

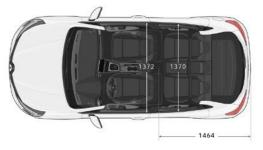
One off* and monthly** payment options available

*The EasyLife Service Plan offer is available for all retail vehicles and valid at participating dealers only or Renault.co.uk and can be purchased up to 12 months after registration or before the first service (whichever is sooner). Vehicles must be ordered between 04 October to 31 December 2022 and registered to 31 March 2023. **The EasyLife Service Plan is available for eligible retail vehicles on a 36 or 48 monthly payment option and are only available at point of signing a finance agreement provided by Renault Finance. Rivers Office Park, Denham Way, Rickmansworth, WD3 9YS. Guarantees and indemnities may be required. You must be a UK resident (excluding the Channel Islands) and over the 18 to apply for finance. Terms 6 Conditions apply.

The Renault Service plan covers the manufacturer's minimum maintenance programme requirements for the term of the Service Plan purchased (refer to the Warranty and Service sheet in the Handover Document wallet for details). The plan ends when you reach the age or mileage limit (whichever comes first). Services must be carried out in line with the manufacturer's minimum maintenance programme requirements and servicing intervals within +/-1 month or 1,000 miles of the service interval and can only be carried out at a Renault Approved outlet. Service plans do not cover wear and tear items such as (but not limited to) tyres, wiper blades or brakes. For Service plan full Terms & Conditions visit www.renault.co.uk/owners. Cannot be part exchanged, refunded or transferred. All prices quoted are MRRP.

Dimension diagrams









DIMENSIONED DRAWING (mm)

Α	Wheelbase	2,583
В	Overall length	4,050
С	Front overhang	830
D	Rear overhang	637
E	Front track	1,556
F	Rear track	1,542
G	Overall width with/without door mirrors	1,836 / 2,058
н	Unladen height/with longitudinal roof bars	1,607/1,613
H1	Height with tailgate open (unladen)	1,979
l	Unladen boot sill height	761
ĸ	Ground clearance	200
L	Knee room in 2 nd row	220
М	Front elbow width	1,480
M1	Rear elbow width	1,455
Р	Headroom at 14° in 1 st row (front seats)	905
P1	Headroom at 14° in 2 nd row (rear seats)	910
Y	Interior width between wheel arches	1,099
z	Max. loading length bench seat folded up/down	864/1,620
R/R1	Angles of front/rear bumpers in degrees	18/28
-		

BOOT VOLUME (Litres)

Boot volume (petrol/hybrid)	391/301
Boot volume with rear bench seat folded (petrol)	1,069

Technical Specification⁺

ENGINE	TCe 90	E-Tech Full hybrid 145
Emission standard	EU6D-FULL	EU6D-FULL
Protocole	WLTP	WLTP
Engine Code	H4Dt xxx /	H4M C6 / MU
Induction Capacity (cc)	999	1598
Bore x Stroke	72.2x81.3	78 x 83,6
No of Cylinders/Valves	3/12	4X16
Maximum Power - kw ISO (hp DIN) at rpm	67 Kw / 5000 rpm	67(91) at 5600rpm^
Maximum torque - Nm ISO (mkg DIN) at rpm	160 Nm / 3750 rpm	Petrol engine: 144 at 3200 rpm Electric motor: 205
Injection Type	Turbo with Waste Gate Electric	Multipoint indirect
Fuel Type	Unleaded petrol	Petrol Hybrid (HEV)
Catalytic Converter	Yes	Yes
Stop and Start	Yes	Yes
Battery type (HEV only)		Lithium-ion (68 cells)
Battery voltage (HEV only)	N/A	230V
Capacity (kWh) (HEV only)		1.2 kWh
GEARBOX		
Number of Forward Gears	6	6
Manual / Automatic	Manual	Automatic
STEERING		
Power Assisted	Electric power steering	Electric power steering
Turning Circle between kerbs/walls m	10,42	10,42
Number of steering wheel turns with standard tyres	2,7	2,7
WHEELS / TYRES		
Tyres (16" wheels)	195 / 55 R 16 (87) H	195 / 55 R 16 (87) H
Tyres (17" wheels)	205 / 45 R 17 (88) H	205 / 45 R 17 (88) H
BRAKING SYSTEM		
Anti-locking Braking Systems (ABS)	Standard	Standard
Electronic Brake Distribution (EBD)	Standard	Standard
Front: Ventilated Discs (mm) / width (mm)	280x24(15")/ 258x22(16"/17")	280 /24 (17")
Rear: Drum (T) / Discs (DP) Ø (mm) - width (mm)	Brake drum/ 260 - 8	Brake drum/ 260 - 8
PERFORMANCE		
Maximum Speed mph (kph)	112 mph (180 kph)	112 (180)
0- 62 mph in seconds (0-100 km/h)	12.20	9.9
400 m D.A. (s)	18.60	17.5
1000 m D.A. (s)	33.80	31.0
FUEL CONSUMPTION AND EMISSIONS*		210
CO ₂ WLTP (g/km)	118 - 121	99-100
Combined (mpg)	53.3 - 54.4	62.8 - 64.2
Combined (L/100 km)	5.2 - 5.3	4.4 - 4.5
FUEL TANK CAPACITY		
Fuel Tank Capacity - Gallons (l)	11 (42)	10 (39)
WEIGHT		
Kerb Weight (Excluding Driver) (kg)	1174	1323
Payload (kg)	435/527	435-520
Gross Vehicle Weight (kg)	1609	1758
Gross Train Weight (kg)	2509	2658
Maximum Towing Weight Braked - Driver Only (kg)	900	900
Maximum Towing Weight Unbraked - Driver Only (kg)	575	655
SERVICING INTERVALS Service intervals		
Service Intel VdIS		

* Subject to final homologation A Total powertrain output which includes the petrol engine and the two electric motors combined *WLTP figures shown are for comparability purposes; only compare figures with vehicles tested to the same technical procedures. Actual real world driving results may vary depending on factors such as weather conditions, driving styles, vehicle load or any accessories fitted after registration. Please visit renault.co.uk/configure for WLTP figures for any selected options. † Vehicle specification, price, technical features and consumption figures may vary for any new factory orders due to new models being launched. Please speak to your local dealer for more information prior to placing an order.

Renault Services

5 Years Warranty

Your Renault car is covered by a warranty package for up to 5 years from date of first registration with unlimited mileage during the first 24 months, then limited to a total of 100,000 miles or 5 years, whichever comes first. Your Renault Dealer is able to repair or replace without charge, parts that are found to have a material or assembly defect that is recognised by Renault. The paintwork warranty runs for 3 years and the anticorrosion warranty for 12 years⁶.

3 Years Roadside Assistance

Should you need it, we'll provide emergency roadside repairs or tow you to the nearest Renault Dealer. This service is available 24 hours a day and is provided for 36 months from the date of first registration (unlimited mileage for first 24 months, then limited to a total of 60,000 miles or 3 years, whichever comes first). Assistance is provided within the UK & Northern Ireland only at roadside, home and includes national recovery and onward travel. Renault Assistance applies to mechanical or electrical defects which are covered by warranty.

For Renault Assistance Terms and Conditions please visit www. renault.co.uk/assistance

EasyLife Service Plan

Renault's EasyLife Service Plan is the ultimate package to provide care free servicing for the first 3 years or 30,000 miles (which ever is sooner). It really is the hassle free way to take care of our Renault and benefits from;

- Inflation Proof Servicing You know exactly what you'll pay and there are no hidden costs
- Peace of Mind No matter where life takes you, we'll be there in over 5000 workshops across Europe
- Renault Expertise & Quality Our highly trained technicians know your Renault inside out

The EasyLife Service Plan contains Renault services in-line with the manufacturer's service schedule, plus comes with a complimentary vehicle health check to ensure your Renault is in the best condition possible.

EasyLife servicing and warranty enhancements also available. Refer to the Price Guide for more details.

One off* and monthly** payment options available.

Finance options***

There are a wide variety of ways in which the purchase of a new vehicle can be financed. Renault Finance offers all of them, so whether you're a fleet buyer or private buyer, Renault Finance is ideally placed to tell you which plan or combination of plans best suits your needs and circumstances.

Renault car insurance¹

A car as well designed as your Renault deserves an insurance policy to match. Renault Insurance has been specifically created to provide superb protection for you and your car. Unlike most other UK insurers, in the event of an accident, Renault Insurance will have your Renault repaired at a Renault Approved Bodyshop using only Renault approved parts and approved repair methods. This maintains your Renault's safety rating, protects its resale value and preserves its Renault warranty'. Renault Insurance also offers a courtesy car for the duration of a repair at a Renault Approved Bodyshop.

Renault car insurance: 0330 102 7794⁺ www.renaultcarinsurance.co.uk

Lines are open Mon - Thurs 8.30am - 7pm, Fri 9am - 6pm, Sat 9am - 5pm

Renault iCare

Is an innovative Service, Maintenance & Repair product that supplies Business customers with a fully supported, managed hassle free service and maintenance package.

Renault iCare is a "Pay-As-You-Go" product that insures your vehicle is maintained by Renault technical experts when work is required.

iCare provides the following benefits:

- Full Service, Maintenance & Repair cover in the Renault Dealer Network
- Tyres can be included within the contract at an additional fixed cost
- Ancillary equipment can also be included (at an additional fixed monthly cost)
- Excludes: Damage/Neglect/Abuse/Glass & Bulbs

- A fixed, pre agreed pence per mile rate
- No excess mileage charges at the end of the contract
- No pooled mileage administration
- Minimalise downtime

For more information and to obtain a quote based on your requirements, please speak to your local Renault Business dealer or visit www.renault.co.uk/icare

Customer Relations

Renault knows the value of communicating with its customers and we have established effective ways to keep in touch with you. If after speaking to your local Renault dealership you are not completely satisfied, please contact the Renault UK Customer Relations Team on 0344 3350000⁺ (Mon-Fri 8.00am to 6.00pm. Closed on Bank Holidays. Live Chat Mon-Fri 8.00am to 9.00pm). You can also visit our website www.renault.co.uk or write to us at: Renault UK Ltd, The Rivers Office Park, Denham Way, Maple Cross, Rickmansworth, Hertfordshire, WD3 9YS.





() 77773344

www.pilakoutasgroup.com.cy

Nicosia Showroom: 18 - 20 Aristidou Street, 2370 Agios Dometios Larnaca Showroom: 17 Eleftherias Avenue, 7102 Aradippou Limassol Showrooms: 41 Theophanous Kritos, 4152 Kato Polemidia & 9 - 15 Andrea Kariolou Street, 4102 Agios Athanasios Paphos Showroom: 43 Mesogis Avenue, 8280

