RENAULT CAPTUR CAPTUR





SUV with added personality

More athletic and dynamic than ever, Renault CAPTUR boasts a strong SUV identity. The high ground clearance, the iconic two-tone body and the C-shaped LED signature lighting* give it an unmistakable presence on the road.

^{*} Standard on Evolution and above





Model shown with 10" TFT Driver Information Display only available with E-TECH Plug-in Hybrid versions Model shown with e-shifter - Not available in UK



Interior revolution

Inside the cabin Renault CAPTUR feels like a car from a class above. It has entered a new dimension of quality and comfort with high-grade materials, improved comfort and greater interior space. The Smart Cockpit angled towards the driver offers a unique driving position.





Technology made simple

With the new EASY LINK multimedia system, accessing connected services has never been so simple. It's compatible with Android Auto™ and Apple CarPlay™, so you can easily connect your smartphone and get your favourites apps on the 7"* or 9.3"** touchscreen. Renault CAPTUR comes with 3-year free 4G connectivity allowing automatic maps updates and access to real-time traffic or fuel prices. With the Google Search function you don't need to know the exact address of your destination, simply type the name of the place and the navigation system will find it for you.

Android Auto™ is a trademark of Google Inc.

Apple CarPlay™ is a trademark of Apple Inc.


* 7" touchscreen on Evolution & Techno

** 9.3" touchscreen on R.S. Line



Always connected with MY Renault

Accessible on your smartphone through the MY Renault App or on a web portal, MY Renault allows you to interact with your vehicle remotely via a range of connected services designed to make your life easier. It will allow you to plan your journeys, locate your vehicle or monitor servicing requirements and schedule an appointment to your chosen Renault dealership.






Model shown with e-shifter - Not available in UK

Discover MULTI-SENSE

Renault CAPTUR offers a driving experience adaptable to your mood. The MULTI-SENSE* system allows you to chose between 3 driving modes (My Sense, ECO or Sport) and 8 different colours for the ambient lighting.




^{*} Standard on Techno and R.S. Line



Make no compromise on practicality

Enjoy a large SUV interior space designed to give you maximum comfort. Make the most of one of the largest boot volume in the category (up to 536L*). The ingenious sliding rear bench can slide 16cm forwards or backwards, creating either more space for passengers or a larger boot. Need to transport long or bulky items? Make room in the back thanks to the folding bench seat to benefit from a huge 1,275 l of space.



Renault CAPTUR E-TECH Hybrid

Renault CAPTUR E-TECH Hybrid uses a similar hybrid technology to the E-TECH Plug-in Hybrid version. The main difference is the smaller traction battery which doesn't require you to charge it, as it mainly charges through regenerative braking and recovered energy from the petrol engine.

Its two electric motors work together with the petrol engine when you pull away, come to a standstill or when you need extra power in acceleration phases. The result: reduced fuel consumption and improved driving pleasure from the electric power.

Renault CAPTUR E-TECH Hybrid is ideal if you wish to reduce your fuel costs but don't have the possibility to install a charge point at home, or access one at work.








Renault CAPTUR E-TECH Plug-in Hybrid: electric on demand

Renault CAPTUR E-TECH Plug-in Hybrid is the most efficient, yet most dynamic CAPTUR to date. Combining an efficient 1.6L petrol engine with a 9.8 kWh battery and two electric motors, it delivers 160 hp and allows day-to-day full electric driving; ideal for zero emission commuting. On the occasional long journeys, Renault CAPTUR E-TECH Plug-in Hybrid will run using both the petrol engine and the electric motors offering unprecedented flexibility. This clever combination is the result of Renault's decade-long expertise in electric vehicles coupled with Formula 1® technology applied to road cars.







Model shown with e-shifter - Not available in UK

The best of both worlds

Renault CAPTUR E-TECH Plug-in Hybrid offers all the benefits of CAPTUR and more. Experience a cleaner, more dynamic SUV drive with confident acceleration while lowering your running costs. Charging is also simple: it will take up to 4h15* at home on mains socket or 3h on a dedicated home wallbox. Alternatively, you can also use one of the thousands of public charge points across the UK.

*Estimated charging time on a UK 3-pin domestic socket with 230V and 13A.

Charging the Renault CAPTUR E-TECH Plug-in Hybrid

Charging every day is important to make the most of Renault CAPTUR E-TECH Plug-in Hybrid.

Charging method	Usually found at	Charging time ⁽¹⁾ Empty to full
3-pin plug ⁽²⁾	Home	4h15 ⁽¹⁾
3.7 kW / 7kW	Home / Work / Public locations (supermarket, street)	3h
22 kW	Work / Public locations (supermarket, street)	3h

Renault CAPTUR E-TECH Plug-in can charge at a maximum rate of 3.7 kW.

What are the benefits of each charging method?

Charging location	Benefits
At home	The most convenient way to charge your Renault CAPTUR E-TECH Plug-in Hybrid is at home overnight so you can enjoy a full battery every morning
At work	Plug in when you're at work so you can leave fully charged at the end of the day and maximise zero emission driving on your way home
At public locations	Public charging gives you the opportunity to top up your battery at convenient locations like supermarket or car parks

Not sure to find charge points around you?

Use your EASY LINK navigation or MY Renault APP to find local charge points around your route.




Charging cables

3-pin socket cable⁽²⁾: this cable can be ordered as an Accessory and can be plugged to a domestic 3-pin socket. Length: 6.5m & maximum current: 10A. Charging time: up to 4h15.

Type 2 (mode 3): this cable comes as standard, this is the cable you would need to use if you install a dedicated charger at home. Length: 6m. Charging capacity: 3.7 kW. Charging time: 3h.


8 year battery warranty



For added reassurance and peace of mind, the traction battery on Renault CAPTUR E-TECH comes with an 8 year/100,000 mile warranty⁽³⁾, giving you confidence in our technology and on the road.

(1) Charging time depends on temperature, battery wear, power delivered by the station and battery charge level. (2) Estimated charging time on a UK 3-pin domestic socket with 230V and 13A. (3) 8 year/100,000 mile traction battery warranty (whichever is reached first). For full Warranty Terms and Conditions please visit www.renault.co.uk/warranty.

Driving the Renault CAPTUR E-TECH Plug-in Hybrid



It drives easily, just like an automatic

Starting offAlways in electric mode

Renault CAPTUR E-TECH Plug-in Hybrid makes no noise when you start it. It uses the main electric motor to start in full electric mode; improving fuel economy, reducing emissions and maximising driving comfort.

Electric driveZero-emission drive

Use it like an electric car for dayto-day trips to reduce the running costs and enjoy the pleasure of electric drive.

Hybrid driveThe best of both worlds


On the occasional long journeys the electric motors and the petrol engine work together to maximise fuel economy. The vehicle will always choose the optimal mode to maximise efficiency.

Deceleration / braking Energy recovery

Just like on a Formula 1® car, the system will capture energy through regenerative braking to help recharge your battery. This boost increases when you select the B Mode on the gear selector.

ReversingAlways in electric mode

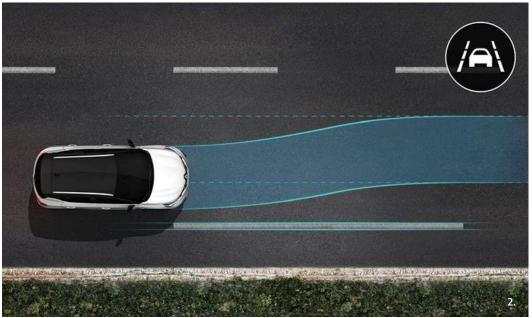
Reversing is always in full electric mode to further improve fuel economy and lower exhaust emissions.



Cutting edge technology

Renault CAPTUR is equipped with the highest level of technology designed to improve safety. It also features technologies from the class above, paving the way to autonomous driving.

- 1. Renault Pure Vision LED headlights. Standard across the range, the Pure Vision full LED headlights provide greater visibility at night. With automatic high-beam*, Renault CAPTUR will switch to low beam as you enter a built up area or approach another vehicle.
- **2.** Lane Departure Warning and Lane Keeping Assist. Standard across the range, these driver aids alert you and gently correct your trajectory if your vehicle changes lane without signalling.





Colours















- (1) Non metallic paint
- (2) Optional metallic paint
- (3) Optional Renault ID metallic paint

Every effort has been made to ensure that the information, descriptions, and images were correct at the time of publication however images may not always reflect the exact version selected. It should be noted that limitations on screen do not permit the subtle paintwork shades on this page to be shown with absolute accuracy.

A large choice of combinations

Customise your CAPTUR with a choice of 8 body colours and a contrasting black roof option.

Body/roof colour*	Diamond Black
Boston Blue	
Diamond Black	
Oyster Grey	
Highland Grey	
Arctic White	
Flame Red	
Iron Blue	

^{*} Also available with one-tone. Optional two-tone on Evolution.

Standard features*

EVOLUTION - Added comfort and style





17" Ediris alloy wheels



Black and grey cloth upholstery



Standard equipment

Safety & Driving Assistance

- Anti drill door locks and locking fuel cap
- Central door locking
- Deadlocking
- Driver and passenger front, side, head and curtain airbags
- Driver height adjustable seat belt
- Front and rear no seatbelt warning sound
- Front dash warning indicator in case of heavy braking
- ISOFIX child seat fixing points on rear outermost seats
- RAID (Renault Anti Intruder Device) automatic door locking
- Rear door and window child locking function (front driver door control panel) for rear door
- Remote central locking
- Tyre inflation kit
- Tyre pressure warning light
- Front driver window with one touch facility and anti-pinch function
- ABS with EBA (Emergency Brake Assist)
- Cruise control and speed limiter

- ECO mode function
- ESC (Electronic Stability Control)
- Gear change indicator
- Hill Start Assist
- Trip Computer
- · Variable assistance electric power steering
- Automatic headlights
- Rear windscreen wiper
- Electronic parking brake
- Lane Departure Warning
- Lane Keep Assist
- E-Call: automated emergency call
- Rear parking sensors

Exterior

- 17" Ediris alloy wheels
- Full C-shape LED front signature lighting (daytime running lights)
- One-tone exterior paint
- Full LED front and rear headlights with integrated daytime running lights
- Door mirrors body coloured, electrically adjustable and heated
- Tinted rear windows

- Black gloss side door protection with chrome insert
- Privacy glass
- Extra-tinted rear windows and tailgate

Interior

- Black and grev cloth upholstery
- Black soft touch dashboard with black gloss air vent surrounds
- Synthetic leather steering wheel

Comfort & Convenience

- Automatic air conditioning with one touch quick demist function and air quality regulator
- Automatic windscreen wipers
- Automatic high beam headlights
- Hands-free kevcard
- Driver's seat height adjustment
- Front electric windows with one touch function
- Rear electric windows
- · Heating system with pollen filter
- Height and reach adjustable steering wheel

- Rear seats 60:40 split and fixed base
- Central console with storage
- Wireless phone charger

Communication & On-board Technology

- 12V socket
- 4.2" TFT Driver information display
- EASY LINK: 7" touchscreen with Navigation, Bluetooth, DAB radio, USB ports and compatible with Apple CarPlay™ & Android Auto™

E-TECH Hybrid specific equipment

- Exterior E-TECH badge on tailgate
- Interior E-TECH badge on central console
- 7" TFT driver information display
- EV button to activate electric only mode

Standard features*

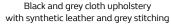
TECHNO - A premium look with of host a new technologies





18" Pasadena diamond cut alloy wheels







Additional equipment to EVOLUTION

Driving Assistance

- Front and rear parking sensor with rear-view camera
- Electronic parking brake with auto-hold function
- Auto-dimming rear-view mirror

Exterior

- 18" Pasadena diamond cut alloy wheels with grey inserts
- Exterior chrome enhancements
- Two tone paint with contrasting roof
- · Shark fin antenna

Interior

 Black and grey cloth upholstery with synthetic leather and grey stitching

Comfort & Convenience

• Modular boot floor with 2 levels

Communication & On-board Technology

- MULTI-SENSE: 3 driving modes and 8 ambient lighting
- 7" TFT Driver information display

E-TECH Hybrid specific equipment

- Exterior E-TECH badge on tailgate
- Interior E-TECH badge on central console
- 10" TFT driver information display (Plug-in Hybrid only)
- Type 2 (mode 3) charging cable (Plug-in Hybrid only)
- EV button to activate electric only mode

Standard features*


R.S. LINE MY22 - A sporty look inspired by the world of motorsport



Model shown with e-shifter - Not available in UK



18" diamond cut 'Le Castellet' alloy wheels



R S Line sport cloth upholstery with red lining and stitching



Additional equipment to TECHNO

Exterior

- 18" diamond cut 'Le Castellet' alloy wheels
- Specific front bumper with F 1[®] blade and honeycomb front grille,
- Grey skid plates front & rear
- Double chromed exhaust tailpipes elements
- R.S. Line badges on front wing and hatch door


Interior

- R S Line sport cloth upholstery with red lining and stitching
- Black interior roof lining
- Perforated leather steering wheel with R.S. Line badge and red grey stitching
- Aluminium "Renault Sport" door sills
- Aluminium pedals
- Red insert on air vents
- Carbon style dashboard
- · Frameless rear view mirror

Communication & On-board Technology

 EASY LINK: 9.3" portrait touchscreen with, Bluetooth, DAB radio, USB ports and compatible with Apple CarPlay™ & Android Auto™

Upholstery



Grey and black fabric upholstery with stripes(1)



R.S. Line sport cloth upholstery with red lining and stitching



Black and grey cloth upholstery with synthetic leather and grey stitching (2)

Wheels



17" Ediris alloy wheels



18" diamond cut 'Le Castellet' alloy wheels



18" Pasadena diamond cut alloy wheels

17" Ediris alloy wheels	18" Pasadena diamond cut alloy wheels	18" diamond cut 'Le Castellet' alloy wheels
•	-	-
-	•	-
-	-	•
	alloy wheels • -	Ediris Pasadena alloy wheels diamond cut alloy wheels

●= Standard (therefore no cost) -= Not available

Equipment and options*

SAFETY Nix North Tild (Timesgramy thate Accide) Afthreag describation - front and assessnees After the Accident - front and assessnees After the Accident - front and assessnees Accident - front and accident - front and accident and curtain airbags Accident - front and accident - front - front and accident - front		EVOLUTION	TECHNO	R.S. LINE
Air high development - from and older, drivers and passengers. Air dill door locks and locks in place of the company of the c	SAFETY			
Am defit abor looks and locking flush cap Contract Soot Jochans Distance warring alert Distance warring alert Diver top girl adjustable soar five growth Diver top girl adjustable soar five growth Diver top girl adjustable soar five growth Expert direct werding alert Diver top girl adjustable soar five growth Expert direct werding with new took file to growth SOFIX child year fining points on rear outermost seats SOFIX child year fining points on rear outermost seats SOFIX child year fining points on rear outermost seats SOFIX child year fining points on rear outermost years SOFIX child year fining points on rear outermost years SOFIX child year fining points on rear outermost years SOFIX child year fining points on rear outermost years SOFIX child year fining points on rear outermost years SOFIX child year fining points on rear outermost years SOFIX child year fining points on rear outermost years SOFIX child year fining points on rear outermost years SOFIX child year fining points on rear outermost years SOFIX child years fining points on rear outermost years SOFIX child years fining points on rear outermost years SOFIX child years fining points on rear outermost years SOFIX child years fining points on rear outermost years SOFIX child years fining points on rear outermost years SOFIX child years fining points years SOFIX child years fining points years SOFIX child years fining points years SOFIX child years fining years SOFIX child years SOFIX ch	ABS with EBA (Emergency Brake Assist)	•	•	•
General door locking General d		•	•	•
Deachcking Deachcening alert Distractive parting alert Distractive par		•	•	•
Distance warring alert Proter and passenger from 5, die, field and curtain airbage. Front and rear no seather warring sound Front and rear no seather warring sound Front diver winds with one took facility and anti-pinch function SDFR child was trang points on rear outermost seats BOR A child was trang points on rear outermost seats BOR A child was trang points on rear outermost seats BOR A child was trang points on rear outermost seats Brazility of the seats o		•	•	•
Driver and passenger from, side, head and custain airbage Porticuting fear no settled verming young Porticuting fear no settled verming fear no young Porticuting fear no settled verming fear no young Porticuting f				•
Direct President Adjustable sease bett				•
First and rear no seatbelt warning sound				
Front driver window with not bouch facility and anti-pinch function ADD (Remark Anti-Introduce) portion grows on contemost seeks ADD (Remark Anti-Introduce) portion grows on contemost seeks and grows on contemporate gr		-		<u>~</u>
SOFIC Acids seaf fixing points on rear outermost seats		<u> </u>	-	•
RAID (Renault Anti Intruder Device) automatic door locking Rear door and window child locking muchod infriend fird driver door control panel) for rear door tensual futormatic Emergency assist (E-Call) Taffic sign recognition with overspeed prevention (linked with speed limiter) Taffic sign recognition with overspeed prevention (linked with speed limiter) Taffic sign recognition with overspeed prevention (linked with speed limiter) Taffic sign recognition with overspeed prevention (linked with speed limiter) Taffic sign recognition with overspeed prevention (linked with speed limiter) Taffic sign recognition with overspeed prevention (linked with speed limiter) Taffic sign recognition with overspeed prevention (linked with speed limiter) Taffic sign recognition with overspeed prevention (linked with speed limiter) Taffic sign recognition with overspeed prevention (linked with speed limiter) Taffic sign recognition with overspeed prevention (linked with speed limiter) Taffic sign recognition with overspeed prevention (linked with speed limiter) Taffic sign recognition with overspeed prevention (linked with speed limiter) Taffic sign recognition with overspeed prevention (linked with speed limiter) Taffic sign recognition with overspeed prevention (linked with speed limiter) Taffic sign recognition with overspeed prevention (linked with speed limiter) Taffic sign recognition with overspeed prevention (linked with speed limiter) Taffic sign recognition with speed limiter) Taffic sign recognition with speed limitery Taffic sign recognition with speed limit				•
Rear door and window child locking function (front driver door control panel) for rear door Reanalt Automatic Emergency asking (E-Call) Space-saver space wheel Intelligency the space wheel I			-	
Remail Automatic Frenegency assist (F-Call) Space-saver space wheel OPERION & PREMISE REVO		-		
Space-spare wheel filter spare resports with overspeed prevention (linked with speed limiter) **Predit filts spare resports tow with overspeed prevention (linked with speed limiter) **Pre pressure warning light **Pressure warning lig			<u>-</u>	
spect special spect wheet Intil sight recognition with overspeed prevention (linked with speed limiter) Intel special special speed the special speci			○ (Petrol & HEV)	○ (Petrol & HEV)
Type infrastine warming light DRIVING ASSISTANCE #### ASSISTANCE ##### ASSISTANCE #### ASSISTANCE ##### ASSISTANCE #### ASSISTANCE #### ASSISTANCE ##### ASSISTANCE ##### ASSISTANCE ##### ASSISTANCE ##### ASSISTANCE ##### ASSISTANCE ###### ASSISTANCE ###################################	<u>'</u>		` - (PHEV)	` - (PHEV) ´
Spread S				
DRIVING ASSISTANCE #EBS - Active Emergency Braking System				
AEBS - Active Emergency Braking System Cruise control and speed limiter ECO mode function ECO mode fun	lyre pressure warning light	•	•	•
Cruise control and speed limiter				
ECO mode function SEC (Electronic stability Control) Gear change indicator Lane departure warning Lane keep assists Lane departure warning Lane keep assists Lane keep assis				•
SEC (Electronic Stability Control)		•	•	•
Gear change indicator Lane departure warning Lane keep assist Lane keep assistance lane assistance assist Lane keep assistance lane assist Lane keep assistance assist Lane keep a		•	•	•
Hill start assist Lane keep assist Trip computer Variable assistance electric power steering PARKING ASSISTANCE Rear parking sensors Rear parking sensors Front 5 rear parking sensors Rear-view camera LIGHTING & VISIBILITY Automatic high J (low beam subject to the rear lights of the light				<u>~</u>
Lane departure warning Lane keep assist Trip computer Variable assistance electric power steering PARKING ASSISTANCE Rear parking sensors Front 6 rear parking sensors Rear-view camera LIGHTING 8 VISIBILITY Automatic headilights Automatic high / low beam Automatic high /			<u> </u>	
Lane keep assist Tip computer Variable assistance electric power steering PARKING ASSISTANCE Rear parking sensors Rear parking sensor		-		<u> </u>
Tip computer Variable assistance electric power steering PARKING ASSISTANCE Rear parking sensors Front Fireta parking sensors Rear-view camera LIGHTING 8 VISIBILITY Automatic headlights Automatic high / low beam Automatic		<u> </u>		<u> </u>
Variable assistance electric power steering			<u> </u>	
PARKING ASSISTANCE Rear parking sensors Front 5 rear parking sensors Rear-view camera - • • • • • • • • • • • • • • • • • • •				
Rear parking sensors Rear-view camera		<u> </u>	•	
Front for ear parking sensors Rear-view camera LIGHTING & VISIBILITY Automatic headlights Automatic high / low beam Automatic windscreen wipers with rain sensors C-shaped LED front & rear lighting signature with 3D effect on the rear lights				
Rear-view camera LIGHTING & VISIBILITY Automatic headlights Automatic highly low beam				<u>-</u>
LIGHTING & VISIBILITY Automatic headlights Automatic high / low beam Automatic windscreen wipers with rain sensors C-shaped LED front & rear lighting signature with 3D effect on the rear lights				
Automatic headlights Automatic high / low beam			•	-
Automatic high / I low beam Automatic windscreen wipers with rain sensors - Shaped LED front 6 rear lighting signature with 3D effect on the rear lights - Shaped LED front 6 rear lighting signature with 3D effect on the rear lights - EU LED read lights - EU LED read lights - EXTERIOR STYLING 17" Ediris diamond cut alloy wheels - 18" Pasadena diamond cut alloy wheels - 18" Pasadena diamond cut alloy wheels				
Automatic windscreen wipers with rain sensors - Schaped LED front 6 rear lighting signature with 3D effect on the rear lights - Star light - Star lighting signature with 3D effect on the rear lights - EUL ED headlights - Star light - Star lighting signature with 3D effect on the rear lights - Star light - Star lighting signature with 3D effect on the rear lights - Star light - St		•		
C-shaped LED front & rear lighting signature with 3D effect on the rear lights ENULED headlights EXTERIOR STYLING 17" Ediris diamond cut alloy wheels 17" Ediris diamond cut alloy wheels 18" Sharip black Pasadena diamond cut alloy wheels • 18" Sharip black Pasadena diamond cut alloy wheels • 18" Le Castellet diamond cut alloy wheels • 19		<u>-</u>	<u> </u>	•
Full LED headlights LED rear fog light EXTERIOR STYLING 17" Ediris diamond cut alloy wheels 8" Pasadena diamond cut alloy wheels out alloy wheels with grey inserts 18" Shiny black Pasadena diamond cut alloy wheels with grey inserts 18" Shiny black Pasadena diamond cut alloy wheels 18" Le Castellet diamond cut alloy wheels line in castellet diamond cut alloy wheels castellet diam		•		•
EXTERIOR STYLING 17" Ediris diamond cut alloy wheels 18" Pasadena diamond cut alloy wheels end adiamond cut alloy wheels end end adiamond cut alloy wheels end end adiamond cut alloy wheels end		-		
EXTERIOR STYLING 17" Ediris diamond cut alloy wheels 18" Pasadena diamond cut alloy wheels with grey inserts				
17" Ediris diamond cut alloy wheels 18" Pasadena diamond cut alloy wheels with grey inserts 2	* *	•	•	•
18" Pasadena diamond cut alloy wheels with grey inserts				
18" Shiny black Pasadena diamond cut alloy wheels		•	<u>-</u>	-
18" Le Castellet diamond cut alloy wheels Longitudinal roof bars Longitudinal roof bars Black side door protection Glossy black side door protection Glossy black side door protection with chrome insert Grey front & -		-	•	-
Longitudinal roof bars Black side door protection Glossy black side door protection Glossy black side door protection Grey front & rear skid plates Grey front & rear skid plates One-tone paint - Matching roof and body colour Two-tone paint - Contrasting roof colour Front grille with chrome on upper part Chrome around front air deflectors, on front wing deco element and window lining Front bumper with F1® blade and honeycomb front grille • • • • • • • • • • • • •		-	-	-
Black side door protection Glossy black side door protection				
Glossy black side door protection Black side door protection with chrome insert Crey front 6 rear skid plates One-tone paint - Matching roof and body colour Two-tone paint - Contrasting roof colour Front grille with chrome on upper part Chrome around front air deflectors, on front wing deco element and window lining Front bumper with F1® blade and honeycomb front grille				•
Black side door protection with chrome insert Grey front & rear skid plates One-tone paint - Matching roof and body colour Two-tone paint - Contrasting roof colour Front grille with chrome on upper part Chrome around front air deflectors, on front wing deco element and window lining Front bumper with F1® blade and honeycomb front grille Front bumper with F1® blade and honeycomb front grille • • • • • • • • • • • • •		•	-	-
Grey front & rear skid plates One-tone paint - Matching roof and body colour Two-tone paint - Contrasting roof colour Front grille with chrome on upper part Chrome around front air deflectors, on front wing deco element and window lining Shark fin antenna Front bumper with F1® blade and honeycomb front grille • • • • • • • • • • • • •		-	<u>-</u>	-
One-tone paint - Matching roof and body colour • • • Two-tone paint - Contrasting roof colour • • • Front grille with chrome on upper part - • • Chrome around front air deflectors, on front wing deco element and window lining - • • Shark fin antenna - • • Front bumper with F1® blade and honeycomb front grille - - •		<u>-</u>		
Two-tone paint - Contrasting roof colour Front grille with chrome on upper part Chrome around front air deflectors, on front wing deco element and window lining Front bumper with F1® blade and honeycomb front grille o o o o o o o o o o o o o	One-tone paint - Matching roof and body colour			
Front grille with chrome on upper part Chrome around front air deflectors, on front wing deco element and window lining	One cone paint - reacting root and body colour			
Chrome around front air deflectors, on front wing deco element and window lining Shark fin antenna Front bumper with F1® blade and honeycomb front grille				
Shark fin antenna - ● Front bumper with F1® blade and honeycomb front grille - -				
Front bumper with F1® blade and honeycomb front grille				-
DOUBLE LUDDIEU EXHAUS LABOURS EIFHRUS	Double chromed exhaust tailpipes elements	-		•

	EVOLUTION	TECHNO	R.S. LINE
INTERIOR STYLING			
Aluminium pedals		-	•
Aluminium "Renault Sport" door sills	-	-	•
Black and grey cloth upholstery	•		
Black and grey cloth upholstery with synthetic leather and grey stitching		•	_
R.S. Line sport sythetic leather & cloth upholstery with red lines and red stitching		<u> </u>	•
Nark interior roof lining			
Black soft touch dashboard	•	•	<u>-</u>
Carbon style soft touch dashboard			•
Glossy black insert on dashboard	-		
Skra-tinted rear windows and tailgate	•	•	•
Synthetic leather steering wheel	•	•	
Perforated leather steering wheel with red stitching and R.S. Line badge	<u>_</u>	<u> </u>	<u> </u>
Frameless rear-view mirror		<u> </u>	
	-	-	•
COMFORT & CONVENIENCE			
sutomatic air conditioning with one touch quick demist function and air quality regulator	•	•	•
Rear air vents	•	•	•
Front and rear electric windows	•	•	•
Heating system with pollen filter	•	•	•
Height and reach adjustable steering wheel	•	•	•
Rear seats - 60:40 split and fixed base	•	•	•
Aodular boot floor	=	•	•
Central console with storage	•	•	•
Rear windscreen wiper	•	•	•
Electronic parking brake	•	-	-
Electronic parking brake with auto-hold function	-	•	•
Auto-dimming rear-view mirror	-	•	•
Hands-free keycard - Keyless access & start	•	•	•
Oriver's seat height adjustment	•	•	•
ront passenger height adjustable seat		•	•
Sliding rear bench	•	•	•
standard bulb front rooflights	•		
LED front rooflights		•	•
COMMUNICATION & ON-BOARD TECHNOLOGY			
Smartphone integration with Apple CarPlay™ & Android Auto™	•	•	•
Bluetooth, DAB radio, USB ports	•	•	•
ASY LINK 7" touchscreen with navigation, Google search & traffic information	•	•	
ASY LINK 7. touchscreen with navigation, Google search 8 traffic information		<u> </u>	<u> </u>
MULTI-SENSE: 3 driving modes and 8 ambient lighting	<u> </u>	-	•
1.2" TFT driver information display		<u> </u>	•
" TFT driver information display	Standard on HEV only		<u> </u>
0" TFT driver information display - Standard with E-TECH Plug-in	Standard on nev only		•
Vireless phone charger	-	Standard on PHEV only	<u>-</u>
E-TECH PLUG-IN SPECIFIC EQUIPMENT			
V button to activate 100% electric drive	•	•	•
Scheduled charging, heating and air conditioning using the EASY LINK multimedia system	-	•	•
B' Brake Mode - One-pedal driving with increased regenerative braking	•	•	•

Key information*

For prices, please refer to the Renault Car Price Guide available at your local dealer and on www.renault.co.uk

VERSIONS	WLTP CO ₂ (g/km) Combined	Fuel type	Combined fuel consumption (mpg)**	ВНР	Benefit in kind†	Insurance group
Evolution TCe 90 MY22	134	Petrol	47.9	90	31%	12
Evolution TCe 140 MY22	131	Petrol	48.7	140	31%	20
Evolution E-TECH Hybrid 145 Auto MY22	108	Petrol - Hybrid (HEV)	58.9	145	26%	19
Techno TCe 90 MY22	135	Petrol	47.1	90	32%	12
Techno TCe 140 MY22	132	Petrol	47.9	140	31%	21
Techno E-TECH Hybrid 145 Auto MY22	109	Petrol - Hybrid (HEV)	56.5	145	26%	19
Techno E-TECH Plug-in Hybrid 160 Auto MY22	30	Petrol - Electric (PHEV)	217.3	160	12%	21
R.S. Line TCe 140 MY22	132	Petrol	48.7	140	31%	15

^{*}Vehicle specification, price, technical features and consumption figures may vary for any new factory orders due to new models being launched. Please speak to your local dealer for more information prior to placing an order.

OPTIONS	Evolution	Techno	R.S. Line
Space-saver spare wheel*	0	0	0
Non Metallic Paint: Boston Blue	•	•	•
Metallic paint: Oyster Grey, Diamond Black, Highland Grey, Arctic White	0	0	0
Renault id metallic paint: Flame Red, Iron Blue	0	0	0
One-tone paint - Does not include paint cost	•	0	0
Two-tone paint - Does not include paint cost	0	● (F0C)	● (FOC)

^{•=} Standard; o= Optional; -= Not available *Not available with E-TECH Plug-in hybrid

EASYLIFE SERVICE PLAN

3 Years / 30,000 miles

4 Years / 40,000 miles

One off* and monthly** payment options available

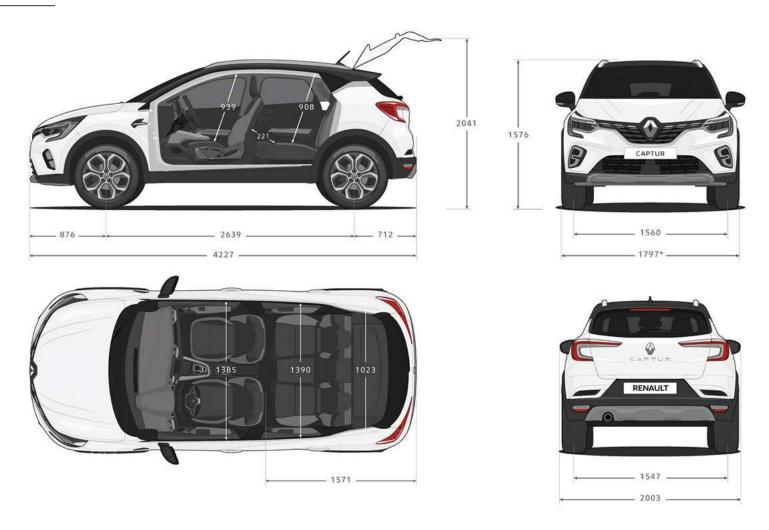
*The EasyLife Service Plan offer is available for all retail vehicles and valid at participating dealers only or Renault.co.uk and can be purchased up to 12 months after registration or before the first service (whichever is sooner). Vehicles must be ordered between 01 July 2022 to 30 September 2022 and registered to 31 December 2022. **The EasyLife Service Plan is available for eligible retail vehicles on a 36 or 48 monthly payment option and are only available at point of signing a finance agreement provided by Renault Finance. Rivers Office Park, Denham Way, Rickmansworth, WD3 9YS. Guarantees and indemnities may be required. You must be a UK resident (excluding the Channel Islands) and over the 18 to apply for finance. Terms & Conditions apply.

The Renault Service plan covers the manufacturer's minimum maintenance programme requirements for the term of the Service Plan purchased (refer to the Warranty and Service sheet in the Handover Document wallet for details). The plan ends when you reach the age or mileage limit (whichever comes first). Services must be carried out in line with the manufacturer's minimum maintenance programme requirements and servicing intervals within +/-1 month or 1,000 miles of the service interval and can only be carried out at a Renault Approved outlet. Service plans do not cover wear and tear items such as (but not limited to) tyres, wiper blades or brakes. For Service plan full Terms & Conditions visit www.renault.co.uk/owners. Cannot be part exchanged, refunded or transferred. All prices quoted are MRRP.

^{**}WLTP figures shown are for comparability purposes. Actual real-world driving results may vary depending on factors such as weather conditions, driving styles, vehicle load or any accessories fitted after registration. Depending on options fitted WLTP figures may differ, resulting in a different Vehicle Excise Duty (VED) and Benefit-in-Kind BIK) rates. Please consult with local dealer or refer to www.renault.co.uk/configurator for more information.

[†]Benefit-in-Kind rates for vehicles registered from 1st April 2021, Renault UK Limited does not offer tax advice and recommends that all company car drivers consult their own accountant with regards to their particular tax position.

Dimension diagrams



Volumes

BOOT VOLUME (VDA)	Litres
Boot volume with bench seat pushed back (petrol/HEV/PHEV)	422/326/265
Boot volume with bench seat pushed forward (petrol/HEV/PHEV)	536/440/379
Boot volume with bench seat folded down (petrol/HEV/PHEV)	1,275/1,149/1,118

Technical Specification

	TCe 90	TCe 140	E-TECH Hybrid 145 Auto	E-TECH Plug-in Hybrid 160 Auto
NGINE				
mission standard	EU6D Full (RDE2)	EU6D Full (RDE2)	EU6D Full (RDE2)	EU6D Full (RDE2)
rotocole	WLTP	WLTP	WLTP	WLTP
isplacement (cc)	999	1333	1598	1598
ore x Stroke	72.2 x 81.34	72.2 x 81.34	78 x 83.6	78 x 83.6
o of Cylinders/Valves	3/12	4/16	4/16	4/16
laximum Power - kw ISO (hp DIN)	67 kW (91 hp) / 4600 rpm	103kW (140hp) / 4500 rpm	105 kW (142 hp)^	118kW (160hp)^
aximum torque - Nm ISO (mkg DIN)	160 Nm / 2000 rpm	260 Nm / 1750 rpm	Petrol engine: 148 / 3200 rpm Electric Motor: 250 Nm	Petrol engine: 144 / 3200 rpm Electric motors: 205
jection Type	Turbo / Multipoint sequential	Turbo / Direct injection	MPI double injector	MPI double injector
uel Type	Unleaded petrol	Unleaded petrol	Petrol Hybrid (HEV)	Petrol Hybrid (PHEV)
attery type	omedaea petroi	omeaded perior	Lithium-ion (68 cells)	Lithium-ion (68 cells)
oltage (V)	- N/	'Δ	150 - 285	345
apacity (kWh)	_		1.2	9.8
alve Gear	DOHC	DOHC	DOHC	
	Yes	Yes	Yes	Yes
op and Start	tes	res	res	162
EARBOX				
umber of Forward Gears	6	6	6	6
lanual - Automatic	Manual	Manual	Automatic (multimode)	Automatic (multimode)
TEERING				
ower Assisted		Variable electric as Standard		
urning Circle between kerbs/walls m		11.1		11.1
umber of steering wheel turns with standard tyres		2.63		2.63
USPENSION				
ront			r shaped lower arm and anti-roll bar	
lear			nmed deflection - coil springs	
ear WHEELS / TYRES	215/60 R17 96 H			215/60 R17 96 H
ear VHEELS / TYRES yres (17" wheels)	215/60 R17 96 H 215/55 R18 95 H	Torsion beam with program	nmed deflection - coil springs	215/60 R17 96 H 215/55 R18 95 H
ear VHEELS / TYRES /res (17" wheels) /res (18" wheels)		Torsion beam with program 215/60 R17 96 H	nmed deflection - coil springs 215/60 R17 96 H	
ear VHEELS / TYRES yres (17" wheels) yres (18" wheels) BRAKING SYSTEM		Torsion beam with program 215/60 R17 96 H 215/55 R18 95 H	nmed deflection - coil springs 215/60 R17 96 H 215/55 R18 95 H	
ear VHEELS / TYRES yres (17" wheels) yres (18" wheels) BRAKING SYSTEM nti-locking Braking Systems (ABS)		Torsion beam with program 215/60 R17 96 H 215/55 R18 95 H Sta	nmed deflection - coil springs 215/60 R17 96 H 215/55 R18 95 H	
MHEELS / TYRES yres (17" wheels) yres (18" wheels) BRAKING SYSTEM unti-locking Braking Systems (ABS) lectronic Brake Distribution (EBD)		Torsion beam with program 215/60 R17 96 H 215/55 R18 95 H Stal Stal	nmed deflection - coil springs 215/60 R17 96 H 215/55 R18 95 H	215/55 R18 95 H
ear VHEELS / TYRES yres (17" wheels) yres (18" wheels) BRAKING SYSTEM nti-locking Braking Systems (ABS) lectronic Brake Distribution (EBD) ront: Ventilated Discs (mm) / width (mm)		Torsion beam with program 215/60 R17 96 H 215/55 R18 95 H Stai Stai 280 /24 (16/17')	nmed deflection - coil springs 215/60 R17 96 H 215/55 R18 95 H	215/55 R18 95 H 296/26 (16/17')
wheels / TYRES /res (17" wheels) /res (18" wheels) RAKING SYSTEM nti-locking Braking Systems (ABS) lectronic Brake Distribution (EBD) ront: Ventilated Discs (mm) / width (mm)		Torsion beam with program 215/60 R17 96 H 215/55 R18 95 H Stal Stal	nmed deflection - coil springs 215/60 R17 96 H 215/55 R18 95 H	215/55 R18 95 H
wheels / Tyres yres (17" wheels) yres (18" wheels) BRAKING SYSTEM nti-locking Braking Systems (ABS) lectronic Brake Distribution (EBD) ront: Ventilated Discs (mm) / width (mm) ear: Drum (T) / Discs (DP) Ø (mm) - width (mm)		Torsion beam with program 215/60 R17 96 H 215/55 R18 95 H Stai Stai 280 /24 (16/17')	nmed deflection - coil springs 215/60 R17 96 H 215/55 R18 95 H	215/55 R18 95 H 296/26 (16/17')
WHEELS / TYRES /res (17" wheels) /res (18" wheels) BRAKING SYSTEM nti-locking Braking Systems (ABS) lectronic Brake Distribution (EBD) ront: Ventilated Discs (mm) / width (mm) ear: Drum (T) / Discs (DP) Ø (mm) - width (mm)	215/55 R18 95 H	Torsion beam with program 215/60 R17 96 H 215/55 R18 95 H Stai Stai 280 /24 (16/17') Drum - 9"	nmed deflection - coil springs 215/60 R17 96 H 215/55 R18 95 H andard endard	215/55 R18 95 H 296/26 (16/17') Discs - 290 / 13
wheels / TYRES yres (17" wheels) yres (18" wheels) BRAKING SYSTEM nti-locking Braking Systems (ABS) lectronic Brake Distribution (EBD) ront: Ventilated Discs (mm) / width (mm) ear: Drum (T) / Discs (DP) Ø (mm) - width (mm) PERFORMANCE laximum Speed mph (kph)		Torsion beam with program 215/60 R17 96 H 215/55 R18 95 H Stai Stai 280 /24 (16/17')	nmed deflection - coil springs 215/60 R17 96 H 215/55 R18 95 H	215/55 R18 95 H 296/26 (16/17')
WHEELS / TYRES yres (17" wheels) yres (18" wheels) BRAKING SYSTEM Inti-locking Braking Systems (ABS) lectronic Brake Distribution (EBD) ront: Ventilated Discs (mm) / width (mm) ear: Drum (T) / Discs (DP) Ø (mm) - width (mm) PERFORMANCE Maximum Speed mph (kph) - 62 mph in seconds (0-100 km/h)	215/55 R18 95 H	Torsion beam with program 215/60 R17 96 H 215/55 R18 95 H Star Star 280 /24 (16/17') Drum - 9"	215/60 R17 96 H 215/55 R18 95 H 216/55 R18 95 H	215/55 R18 95 H 296/26 (16/17') Discs - 290 / 13 107 (173)
VHEELS / TYRES yres (17" wheels) yres (18" wheels) BRAKING SYSTEM nti-locking Braking Systems (ABS) lectronic Brake Distribution (EBD) ront: Ventilated Discs (mm) / width (mm) ear: Drum (T) / Discs (DP) Ø (mm) - width (mm) PERFORMANCE laximum Speed mph (kph) - 62 mph in seconds (0-100 km/h) tanding 400 metres (s)	215/55 R18 95 H 215/55 R18 95 H 104.4 (168) 14	Torsion beam with program 215/60 R17 96 H 215/55 R18 95 H Star Star 280 /24 (16/17') Drum - 9" 122 (196) 10.3	215/60 R17 96 H 215/55 R18 95 H andard andard 106 (170) 10.6	215/55 R18 95 H 296/26 (16/17') Discs - 290 / 13 107 (173) 10.1
WHEELS / TYRES yres (17" wheels) yres (18" wheels) BRAKING SYSTEM nti-locking Braking Systems (ABS) lectronic Brake Distribution (EBD) ront: Ventilated Discs (mm) / width (mm) ear: Drum (T) / Discs (DP) Ø (mm) - width (mm) PERFORMANCE laximum Speed mph (kph) - 62 mph in seconds (0-100 km/h) tanding 400 metres (s) tanding kilometre (s)	215/55 R18 95 H 104.4 (168) 14 19.3	Torsion beam with program 215/60 R17 96 H 215/55 R18 95 H Star Star 280 /24 (16/17') Drum - 9" 122 (196) 10.3 17.5	215/60 R17 96 H 215/55 R18 95 H andard andard 106 (170) 10.6 17.9	215/55 R18 95 H 296/26 (16/17') Discs - 290 / 13 107 (173) 10.1 17.5
WHEELS / TYRES yres (17" wheels) yres (18" wheels) BRAKING SYSTEM nti-locking Braking Systems (ABS) lectronic Brake Distribution (EBD) ront: Ventilated Discs (mm) / width (mm) ear: Drum (T) / Discs (DP) Ø (mm) - width (mm) PERFORMANCE laximum Speed mph (kph) -62 mph in seconds (0-100 km/h) tanding 400 metres (s) tanding kilometre (s)	215/55 R18 95 H 104.4 (168) 14 19.3 35.4	Torsion beam with program 215/60 R17 96 H 215/55 R18 95 H Star Star 280 /24 (16/17') Drum - 9" 122 (196) 10.3 17.5 31.6	215/60 R17 96 H 215/55 R18 95 H andard andard andard 106 (170) 10.6 17.9 32.6	215/55 R18 95 H 296/26 (16/17') Discs - 290 / 13 107 (173) 10.1 17.5 31.6
WHEELS / TYRES yres (17" wheels) yres (18" wheels) BRAKING SYSTEM nti-locking Braking Systems (ABS) lectronic Brake Distribution (EBD) ront: Ventilated Discs (mm) / width (mm) ear: Drum (T) / Discs (DP) Ø (mm) - width (mm) PERFORMANCE Maximum Speed mph (kph) - 62 mph in seconds (0-100 km/h) tanding 400 metres (s) tanding kilometre (s) FUEL CONSUMPTION AND EMISSIONS* ombined (mpg)	215/55 R18 95 H 104.4 (168) 14 19.3 35.4 47.9 - 47	Torsion beam with program 215/60 R17 96 H 215/55 R18 95 H Stai Stai 280 /24 (16/17') Drum - 9" 122 (196) 10.3 17.5 31.6 48.7 - 47.9	215/60 R17 96 H 215/55 R18 95 H andard andard 106 (170) 10.6 17.9 32.6	215/55 R18 95 H 296/26 (16/17') Discs - 290 / 13 107 (173) 10.1 17.5 31.6
WHEELS / TYRES yres (17" wheels) yres (18" wheels) BRAKING SYSTEM nti-locking Braking Systems (ABS) lectronic Brake Distribution (EBD) ront: Ventilated Discs (mm) / width (mm) ear: Drum (T) / Discs (DP) Ø (mm) - width (mm) PERFORMANCE laximum Speed mph (kph) - 62 mph in seconds (0-100 km/h) tanding 400 metres (s) tanding kilometre (s) UEL CONSUMPTION AND EMISSIONS* ombined (mpg) ombined (mpg)	215/55 R18 95 H 104.4 (168) 14 19.3 35.4 47.9 - 47 5.9 - 6.0	Torsion beam with program 215/60 R17 96 H 215/55 R18 95 H Star Star 280 /24 (16/17') Drum - 9" 122 (196) 10.3 17.5 31.6 48.7 - 47.9 5.8 - 5.9	215/60 R17 96 H 215/55 R18 95 H anderd 106 (170) 10.6 17.9 32.6 56.5 4.9	296/26 (16/17') Discs - 290 / 13 107 (173) 10.1 17.5 31.6 201.8 - 217.3 1.3 - 1.4
WHEELS / TYRES VITES (17" wheels) VITES (18" wheels) STRAKING SYSTEM Inti-locking Braking Systems (ABS) Idectronic Brake Distribution (EBD) VITES (18" wheels) STRAKING SYSTEM Inti-locking Braking Systems (ABS) Idectronic Brake Distribution (EBD) VITES (ABS) VITES (AB	215/55 R18 95 H 104.4 (168) 14 19.3 35.4 47.9 - 47	Torsion beam with program 215/60 R17 96 H 215/55 R18 95 H Stai Stai 280 /24 (16/17') Drum - 9" 122 (196) 10.3 17.5 31.6 48.7 - 47.9	215/60 R17 96 H 215/55 R18 95 H andard andard 106 (170) 10.6 17.9 32.6	215/55 R18 95 H 296/26 (16/17') Discs - 290 / 13 107 (173) 10.1 17.5 31.6
WHEELS / TYRES VITES (17" wheels) VITES (18" wheels VITES (18" wheels	215/55 R18 95 H 104.4 (168) 14 19.3 35.4 47.9 - 47 5.9 - 6.0 133 - 135	Torsion beam with program 215/60 R17 96 H 215/55 R18 95 H Star Star 280 /24 (16/17') Drum - 9" 122 (196) 10.3 17.5 31.6 48.7 - 47.9 5.8 - 5.9 131 - 133	215/60 R17 96 H 215/55 R18 95 H andard 106 (170) 10.6 17.9 32.6 56.5 4.9 113-114	215/55 R18 95 H 296/26 (16/17') Discs - 290 / 13 107 (173) 10.1 17.5 31.6 201.8 - 217.3 1.3 - 1.4 33-36
WHEELS / TYRES yres (17" wheels) yres (18" wheels) BRAKING SYSTEM nti-locking Braking Systems (ABS) lectronic Brake Distribution (EBD) ront: Ventilated Discs (mm) / width (mm) ear: Drum (T) / Discs (DP) Ø (mm) - width (mm) PERFORMANCE laximum Speed mph (kph) - 62 mph in seconds (0-100 km/h) tanding 400 metres (s) tanding kilometre (s) "UEL CONSUMPTION AND EMISSIONS* combined (mpg) combined (mpg) combined (L/100 km) //LTP CO ₂ (g/km) WEIGHT erb Weight (Excluding Driver) (kg)	215/55 R18 95 H 104.4 (168) 14 19.3 35.4 47.9 - 47 5.9 - 6.0 133 - 135	Torsion beam with program 215/60 R17 96 H 215/55 R18 95 H Stai Stai 280 /24 (16/17') Drum - 9" 122 (196) 10.3 17.5 31.6 48.7 - 47.9 5.8 - 5.9 131 - 133	215/60 R17 96 H 215/55 R18 95 H andard andard 106 (170) 10.6 17.9 32.6 56.5 4.9 113-114	215/55 R18 95 H 296/26 (16/17') Discs - 290 / 13 107 (173) 10.1 17.5 31.6 201.8 - 217.3 1.3 - 1.4 33-36
WHEELS / TYRES yres (17" wheels) yres (18" wheels) BRAKING SYSTEM inti-locking Braking Systems (ABS) lectronic Brake Distribution (EBD) ront: Ventilated Discs (mm) / width (mm) itear: Drum (T) / Discs (DP) Ø (mm) - width (mm) PERFORMANCE Maximum Speed mph (kph) - 62 mph in seconds (0-100 km/h) tanding 400 metres (s) tanding kilometre (s) FUEL CONSUMPTION AND EMISSIONS* ombined (mpg) ombined (L/100 km) VLTP CO ₂ (g/km) WEIGHT ierb Weight (Excluding Driver) (kg) layload (kg) (min/max)	215/55 R18 95 H 104.4 (168) 14 19.3 35.4 47.9 - 47 5.9 - 6.0 133 - 135	Torsion beam with program 215/60 R17 96 H 215/55 R18 95 H Star Star 280 /24 (16/17') Drum - 9" 122 (196) 10.3 17.5 31.6 48.7 - 47.9 5.8 - 5.9 131 - 133	215/60 R17 96 H 215/55 R18 95 H andard andard andard 106 (170) 10.6 17.9 32.6 56.5 4.9 113-114	296/26 (16/17') 296/26 (16/17') Discs - 290 / 13 107 (173) 10.1 17.5 31.6 201.8 - 217.3 1.3 - 1.4 33-36
WHEELS / TYRES yres (17" wheels) yres (18" wheels) BRAKING SYSTEM nti-locking Braking Systems (ABS) lectronic Brake Distribution (EBD) ront: Ventilated Discs (mm) / width (mm) ear: Drum (T) / Discs (DP) Ø (mm) - width (mm) PERFORMANCE laximum Speed mph (kph) - 62 mph in seconds (0-100 km/h) tanding 400 metres (s) tanding 400 metres (s) tanding 400 metres (s) SUEL CONSUMPTION AND EMISSIONS* ombined (I/100 km) VLTP CO ₂ (g/km) WEIGHT erb Weight (Excluding Driver) (kg) ayload (kg) (min/max) ross Vehicle Weight (kg)	215/55 R18 95 H 104.4 (168) 14 19.3 35.4 47.9 - 47 5.9 - 6.0 133 - 135	Torsion beam with program 215/60 R17 96 H 215/55 R18 95 H Stai Stai 280 /24 (16/17') Drum - 9" 122 (196) 10.3 17.5 31.6 48.7 - 47.9 5.8 - 5.9 131 - 133	215/60 R17 96 H 215/55 R18 95 H andard andard andard 106 (170) 10.6 17.9 32.6 56.5 4.9 113-114	215/55 R18 95 H 296/26 (16/17') Discs - 290 / 13 107 (173) 10.1 17.5 31.6 201.8 - 217.3 1.3 - 1.4 33-36 1564 435/496 2060
WHEELS / TYRES yres (17" wheels) yres (18" wheels) BRAKING SYSTEM Inti-locking Braking Systems (ABS) lectronic Brake Distribution (EBD) ront: Ventilated Discs (mm) / width (mm) lear: Drum (T) / Discs (DP) Ø (mm) - width (mm) PERFORMANCE Maximum Speed mph (kph) - 62 mph in seconds (0-100 km/h) tanding 400 metres (s) tanding kilometre (s) "UEL CONSUMPTION AND EMISSIONS* ombined (mpg) ombined (mpg) ombined (L/100 km) VLTP CO ₂ (g/km) NEIGHT Lerb Weight (Excluding Driver) (kg)	215/55 R18 95 H 104.4 (168) 14 19.3 35.4 47.9 - 47 5.9 - 6.0 133 - 135	Torsion beam with program 215/60 R17 96 H 215/55 R18 95 H Star Star 280 /24 (16/17') Drum - 9" 122 (196) 10.3 17.5 31.6 48.7 - 47.9 5.8 - 5.9 131 - 133	215/60 R17 96 H 215/55 R18 95 H andard andard andard 106 (170) 10.6 17.9 32.6 56.5 4.9 113-114	215/55 R18 95 H 296/26 (16/17') Discs - 290 / 13 107 (173) 10.1 17.5 31.6 201.8 - 217.3 1.3 - 1.4 33-36

SERVICE INTERVALS

Service intervals

A Service : 12 months or 18,000 miles for the first service then every 24 months or 18,000 miles B Service : 24 months or 18,000 miles

^{*}WLTP figures shown are for comparability purposes; only compare figures with vehicles tested to the same technical procedures. Actual real world driving results may vary depending on factors such as weather conditions, driving styles, vehicle load or any accessories fitted after registration. WLTP is a new test used for fuel consumption and CO₂ figures. Please visit renault.co.uk/configure for WLTP figures for any selected options. A Total powertrain output which includes the petrol engine and the two electric motors combined

Accessories



- 1. Shark Antenna. Add a sporty touch with the Shark Antenna, perfectly integrated in to the shape of your Renault CAPTUR. Compatible with digital audio broadcasts (DAB).
- 2. Standard Boot Liner. Essential for protecting the boot of your Renault CAPTUR and transporting larger objects. The liner fits the boot of your vehicle perfectly and it's semi-rigid material makes it easy to both fit and clean.
- 3. Illuminated CAPTUR Door Sills.* An elegant and modern touch everytime you open the doors of your Renault CAPTUR. Finished with the CAPTUR logo, these sills also protect your vehicle's doors from damage.
- **4. QuickFix Roof Bars.** Easy and quick to fit without any tools using the innovative QuickFix mounting system. Ideal for transporting a bicycle rack, ski rack or roof box and increasing the vehicle's load capacity.
- * Also available in a non-illuminated version.

Some accessories require the vehicle to be registered before fitment. Your selected dealer will be able to offer further advice on this and provide you with a quote for fitment for vehicles already in dealer stock. Accessories are fitted post production and may have an impact on WLTP fuel (actual) consumption and \mbox{CO}_2 figures.

For more information, consult the Renault Captur accessories brochure. For prices, please refer to Renault Car Price Guide.









Renault Services

5 Year Warranty

Your Renault car is covered by a warranty package for up to 5 years from date of first registration with unlimited mileage during the first 24 months, then limited to a total of 100,000 miles or 5 years, whichever comes first. Your Renault Dealer is able to repair or replace without charge, parts that are found to have a material or assembly defect that is recognised by Renault. The paintwork warranty runs for 3 years and the anticorrosion warranty for 12 years.

3 Year Roadside Assistance

Should you need it, we'll provide emergency roadside repairs or tow you to the nearest Renault Dealer. This service is available 24 hours a day and is provided for 36 months from the date of first registration (unlimited mileage for first 24 months, then limited to a total of 60,000 miles or 3 years, whichever comes first). Assistance is provided within the UK & Northern Ireland only at roadside, home and includes national recovery and onward travel. Renault Assistance applies to mechanical or electrical defects which are covered by warranty.

For Renault Assistance Terms and Conditions please visit www. renault.co.uk/assistance

EasyLife Service Plan

Renault's EasyLife Service Plan is the ultimate package to provide care free servicing for the first 3 years or 30,000 miles (which ever is sooner). It really is the hassle free way to take care of our Renault and benefits from:

- Inflation Proof Servicing You know exactly what you'll pay and there are no hidden costs
- Peace of Mind No matter where life takes you, we'll be there in over 5000 workshops across Europe
- Renault Expertise & Quality Our highly trained technicians know your Renault inside out

The EasyLife Service Plan contains Renault services in-line with the manufacturer's service schedule, plus comes with a complimentary vehicle health check to ensure your Renault is in the best condition possible.

EasyLife servicing and warranty enhancements also available. Refer to the Price Guide for more details.

One off* and monthly** payment options available.

Finance options***

There are a wide variety of ways in which the purchase of a new vehicle can be financed. Renault Finance offers all of them, so whether you're a fleet buyer or private buyer, Renault Finance is ideally placed to tell you which plan or combination of plans best suits your needs and circumstances.

Renault car insurance¹

A car as well designed as your Renault deserves an insurance policy to match. Renault Insurance has been specifically created to provide superb protection for you and your car. Unlike most other UK insurers, in the event of an accident, Renault Insurance will have your Renault repaired at a Renault Approved Bodyshop using only Renault approved parts and approved repair methods. This maintains your Renault's safety rating, protects its resale value and preserves its Renault warranty'. Renault Insurance also offers a courtesy car for the duration of a repair at a Renault Approved Bodyshop.

Renault car insurance: 0330 102 7794† www.renaultcarinsurance.co.uk

Lines are open Mon - Thurs 8.30am - 7pm, Fri 9am - 6pm, Sat 9am - 5pm

Renault iCare

Is an innovative Service, Maintenance & Repair product that supplies Business customers with a fully supported, managed hassle free service and maintenance package.

Renault iCare is a "Pay-As-You-Go" product that insures your vehicle is maintained by Renault technical experts when work is required.

iCare provides the following benefits:

- Full Service, Maintenance & Repair cover in the Renault Dealer Network
- Tyres can be included within the contract at an additional fixed cost
- Ancillary equipment can also be included (at an additional fixed monthly cost)
- Excludes: Damage/Neglect/Abuse/Glass & Bulbs

- · A fixed, pre agreed pence per mile rate
- · No excess mileage charges at the end of the contract
- · No pooled mileage administration
- · Minimalise downtime

For more information and to obtain a quote based on your requirements, please speak to your local Renault Business dealer or visit www.renault.co.uk/icare

Customer Relations

Renault knows the value of communicating with its customers and we have established effective ways to keep in touch with you. If after speaking to your local Renault dealership you are not completely satisfied, please contact the Renault UK Customer Relations Team on 0344 3350000† (Mon-Fri 8.00am to 6.00pm. Closed on Bank Holidays. Live Chat Mon-Fri 8.00am to 9.00pm). You can also visit our website www.renault.co.uk or write to us at: Renault UK Ltd, The Rivers Office Park, Denham Way, Maple Cross, Rickmansworth, Hertfordshire, WD3 9YS.



o 5-year warranty valid on new cars (except Trafic passenger). Exclusions and limitations apply. For Warranty Terms and Conditions please visit www.renault.co.uk/warranty.

*The EasyLife Service Plan offer is available for all retail vehicles and valid at participating dealers only or Renault.co.uk and can be purchased up to 12 months after registration or before (whichever is sooner). Vehicles must be ordered between 04 October to 31 December 2022 and registered to 31 March 2023.

The EasyLife Service Plan is available at point of signing a finance agreement provided by Renault Finance. Rivers Office Park, Denham Way, Rickmansworth, WD3 9YS. Guarantees and indemnities may be required. You must be at least 18 and a UK resident (excludes Isle of Man and Channel Islands) and over the 18 to apply for finance. Terms 6 Conditions apply. *Finance provided by Renault Finance, P.O. Box 149, Watford, WD17 1FJ. Guarantees and indemnities may be required. You must be at least 18 and a UK resident (excludes Isle of Man and Channel Islands) to apply. Subject to status, terms and conditions apply. *Tolls to 0330 numbers are free if used as part of your inclusive mobile minutes and are charged at local rates from landlines. Alf your insurer uses non-approved parts which subsequently fail, they may not be covered under your manufacturer's warranty. *Renault Insurance is arranged and administered by Verex Insurance Services Ltd, which is registered in England and Wales No. 05686831 at Batchworth House, Church Street, Rickmansworth, Herts, WD3 1JE and authorised and regulated by the Financial Conduct Authority, No. 487185. Verex Insurance Services Ltd arranges policies from a panel of insurers, details are available on request.



© 77773344

www.pilakoutasgroup.com.cy

Nicosia Showroom: 18 - 20 Aristidou Street, 2370 Agios Dometios Larnaca Showroom: 17 Eleftherias Avenue, 7102 Aradippou Limassol Showrooms: 41 Theophanous Kritos, 4152 Kato Polemidia

& 9 - 15 Andrea Kariolou Street, 4102 Agios Athanasios **Paphos Showroom:** 43 Mesogis Avenue, 8280

